

Make Calls Online: Wi-Fi Calling, VoIP, Video Conferencing

#### **Description**

# Make Calls Online: Wi-Fi Calling, VoIP, Video Conferencing

Use your internet to stay in touch with the people that matter the most, and make calls online using Wi-Fi calling, VoIP and videoconferencing. Our guide is easy to understand and accessible offline once you download the pdf.

## WiFi Calling

o 1
Check Device Model/Provider

First, check if your device model and provider support WiFi Calling. Currently, Optus, Telstra and Vodafone networks do. Older phone models and some networks may not. you are looking at buying a new mobile, it may be good to check this.

2 Turn On Wi-Fi Calling

Ensure your Wi-Fi calling capability is turned on via your mobile phone settings. Contact your provider or follow the steps within this guide. Make sure you have the latest software updates installed.

3 Get Calling

Turn aeroplane mode on and reconnect to your router before making the call.



This prevents the phone from searching for another network to use during the call and ensures you can access the Wi-Fi Calling settings. Sit or stand close to your router when making a call for a stable connection.

## **VoIP (Voice over Internet Protocol)**

o 1
Choose Method

You can choose to use software on your device (Microsoft Teams, Facetime, WhatsApp etc.). Alternatively, you can set up a VoIP service using a telephone handset (landline). Any internet connection can run VoIP, but it's best to speak with your RSP to get the most out of it.

2 Set Up Equipment

Your setup requirements will differ depending on your chosen method. Read through this step by step guide for detailed instructions or contact your RSP.

3 Check Calling Costs

Depending on your chosen method, you may need to pay an additional monthly cost of between \$0 - \$30 a month on top of your usual internet. You may also need to pay for the equipment you need to use, which can cost between \$100-\$200.

# Want to easily come back to it?

Download this guide and go through it again whenever you like!


Download

### Setting up a VoIP system

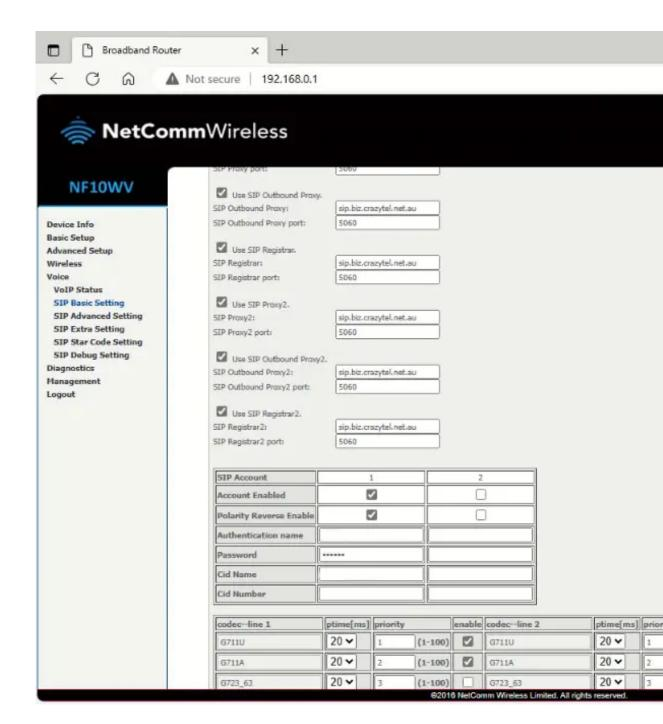
1For an existing landline phone handset

-









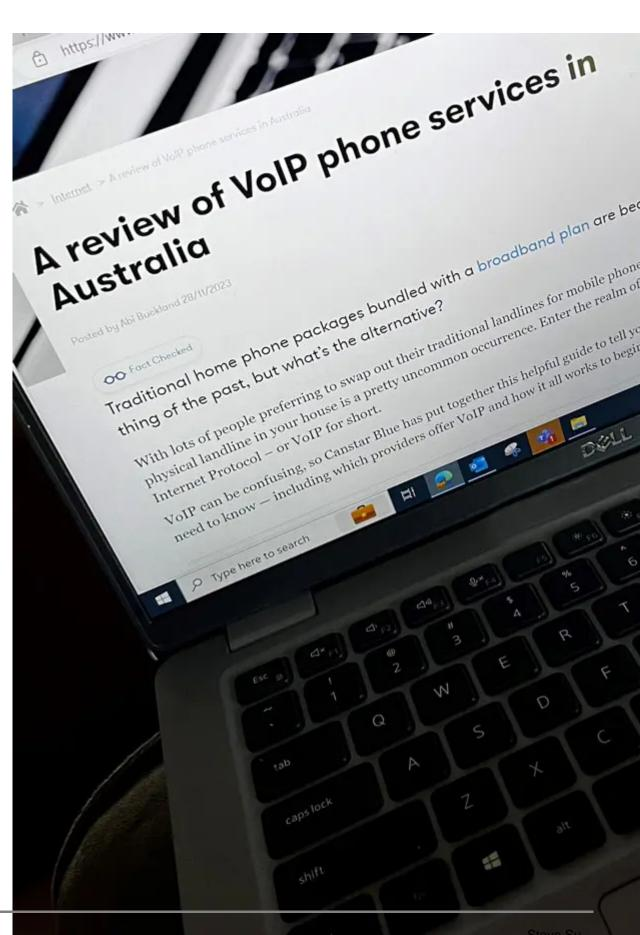






1300 081 029







o 2For an existing internet connection






















# Feeling overwhelmed?

Complete a request for a Connectivity Report and we will provide a fully customised, free



and independent overview of all your internet and/or phone connectivity options.

Help me get connected

#### Category

1. Guides

**Date** 02/07/2025 **Date Created** 19/03/2024